BIZ COLLECTIO 2015 FALL STYLE GUIDE

1. J

A STYLISH BUSINESS

A change in season is the perfect time to rethink or revitalize your company uniform.

This range of Biz Collection coordinates, interprets the latest trends into practical, easy care pieces designed to work together, allowing you to create a unique corporate identity.

So be business savvy, take a style lead - and enjoy the confidence a new uniform can bring.



Kendal wears:

S313LT New Green Shimmer Blouse LC417L Charcoal Milano Cardigan BS29320 Charcoal Biz Separates Classic Pant Models own belt





Amp up your wardrobe with this season's freshest hues. Feminine and fashion forward, our Shimmer Blouse accentuates the softer side of your business uniform.











SHIMMER TIE NECK TOP

Elegant design and scarf-like detail serves as a smart contrast to tailored shirts. Perfect for layering under a jacket or sweater.

Style Code S314LS













CHIC KNIT TOP

Easy care and versatile, a knitted top is the modern alternative to a formal uniform. Our Chic Top offers year round comfort and sophistication.

Style Code K315LS

Sizes Price 2 - 22 \$40.00 Colours New Green Midnight Blue White Black







STYLES THAT WORK

Creating coordinating ranges has become our signature taking the guesswork out of building a uniform and ensuring your team make a great first impression every time.

G-01

Ariel wears: S316LT Cyan Verve 3/4 Sleeve Shirt BS29321 Navy Biz Separates Classic 3/4 Pant

Kendal wears: S313LT Midnight Blue Shimmer Blouse BS128LS Navy Biz Separates Classic Skirt

DJ wears:

S316ML Midnight Blue Verve Long Sleeve Shirt BS29210 Navy Biz Separates Classic Pant

For more style details visit www.bizcollection.ca







01 WP10310 Black 80/20 Half Zip Pullover

02S316MS New Green Verve Short Sleeve Shirt

03BS29210 Black **Biz Separates Classic Pant**

04 K314LS New Green Chic Top

05BB248M Black/Brown Reversible Belt

Mix and match, or choose hero pieces to give your business an instant update.

Kendal (far left) wears: S313LT New Green Shimmer Blouse BS128LS Black Biz Separates Classic Skirt

Ariel (centre) wears: S316LT New Green Verve 3/4 Sleeve Shirt BS29320 Black Biz Separates Classic Pant J125LL Black Studio Jacket

02

03

DJ (left) wears: S316ML New Green Verve Long Sleeve Shirt BS29210 Black **Biz Separates Classic Pant**

Ariel (right) wears: S314LS Champagne Shimmer Tie Neck Top BS29320 Charcoal **Biz Separates Classic Pant**





01








01 BS29320 Charcoal **Biz Separates** Classic Pant

02S316LL Silver Verve Long Sleeve Shirt

03 LC417L Charcoal Milano Cardigan

04 BB10920 Black Semi-Patent Belt

For more style details visit www.bizcollection.ca







PRESTON LADIES SHIRT

Classic meets Modern. A fresh take on a new favorite. Our fail-safe, easy iron business shirt is designed to perform.

(NEW)



Ariel wears: S312LT White Preston 3/4 Sleeve Shirt BS29320 Black Biz Separates Classic Pant BB10929 Black Slimline Belt J126LL Black Studio Trench Jacket








PRESTON MENS SHIRT



A crisp button-down shirt lays a polished foundation to any working wardrobe. Self-stripe fabric and neat collar shape add a point of difference.

Style CodeColoursS312MLWhiteSizesBluePriceBlue\$43.00Black





IN GOOD COMPANY

It's easy to design your signature look with Biz Collection. This style guide illustrates how you can easily create a uniform that allows individuality while maintaining your company identity.











Ariel (top left) wears: S313LT Champagne Shimmer Blouse LC131LL Charcoal Origin Cardigan BS29320 Charcoal Biz Separates Classic Pant

Ed (top) wears: S267ML Blue Edge Long Sleeve Shirt WP6008 Red Woolmix Pullover J125ML Black Studio Jacket

Ed (far left) wears: S312ML Blue Preston Long Sleeve Shirt BS29210 Charcoal Biz Separates Classic Pant BB248M Black/Brown Reversible Belt

Ariel (left) wears: K315LS Midnight Blue Chic Top

Ariel wears:

S267LT Blue Edge 3/4 Sleeve Shirt LC3505 Red 2-Way Zip Cardigan BS29320 Charcoal Biz Separates Classic Pant





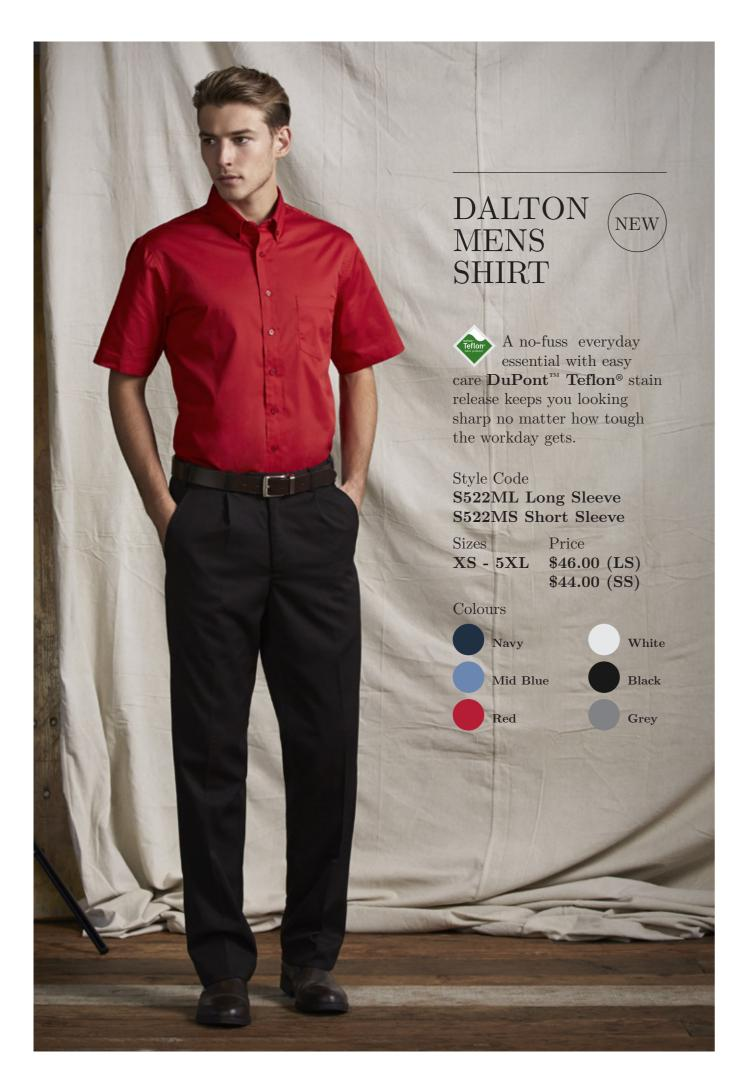
STYLE ON DUTY

Perform with purpose with these workday essentials that are anything but boring.

Modern fit, built in comfort features and **DuPont[™] Teflon[®]** stain release technology keeps these understated classics looking crisp without compromising on style.

> Make a statement and dress from the ground up in these effortless styles.







Fraser wears: S522ML Grey Mens Dalton Long Sleeve Shirt J420M Black/Graphite Mens Lugano Insulated Soft Shell BS520ML Navy Mens Biz Separates Detroit Cargo Pant



DALTON Choose your shirt colour as a starting point.



DETROIT

With built in flexi-waistband and $\mathbf{DuPont}^{\mathsf{TM}}$ Teflon[®] stain release, these trousers are the ultimate year rounder.

UP THE ANTE

Keep it relaxed yet smart with these complementing styles.

For more style details visit www.bizcollection.ca

LUGANO

Add an insulated soft shell for when the weather turns chilly.



BELTS

It's the details that count. Finish off your look with one of our reversible belts.





DALTON LADIES SHIRT

Designed to fit the feminine silhouette with narrower collar and gentle waist shaping. With **DuPont™ Teflon®** stain release, our Ladies Dalton shirts look and feel great all day, every day.

Style Code S522LL Long Sleeve S522LS Short Sleeve

Sizes 2 - 22 Price \$46.00 (LS) \$44.00 (SS)

Colours



Mid Blue

Red



(NEW)

Grey



DALTON Choose a statement colour to uplift and inspire.

GENEVA

Coloured trim on this soft shell continues your theme.





DETROIT

Our most versatile pant. Designed to flatter a variety of shapes and sizes.

HYPE

Layer up with our modern styled performance fleece.





DRESS IT UP

Elevate your outfit by choosing a colour series of coordinates.

> For more style details visit www.bizcollection.ca



Kendal wears: S29620 Khaki Brooklyn Roll-Up Shirt BS520LL Navy Biz Separates Detroit Cargo Pant

DETROIT CARGO PANT

(NEW)

0

Built in flexi-waistband, wash and wear fabric, **DuPont[™] Teflon®** stain release and updated pocket design - with a list of features this impressive, who wouldn't want to wear the pants in your workplace.

Style Code BS520ML Mens

 Sizes
 Price

 28 - 52
 \$59.00

Colours



Style Code BS520LL Ladies

 Sizes
 Price

 2 - 24
 \$59.00

Colours



30



THE LINEUP

A successful uniform not only looks good as a whole, but is one that your team will enjoy wearing.

Visit our online **Virtual Fitting Room** to start creating your own unique company story.

www.bizcollection.ca

Fraser wears: S316ML Cyan Mens Verve Long Sleeve Shirt BS520ML Black Mens Detroit Cargo Pant

DJ wears: S316ML Silver Mens Verve Long Sleeve Shirt J420M Navy/Graphite Mens Lugano Insulated Soft Shell BS10110 Navy Mens Detroit Pant

Brooke wears: S316LT Cyan Ladies Verve 3/4 Sleeve Shirt BS10320 Navy Ladies Detroit Pant

Fraser wears: P303MS Cyan/Silver Mens Blade Polo J404M Navy/Graphite Mens Geneva Vest BS10112 Black Mens Detroit Cargo Short







MAKE IT PERSONAL

Biz Collection has got you covered with literally hundreds of uniform combinations. Collate your favorite styles by visiting **My Uniform** at www.bizcollection.ca and plan your entire business wardrobe in just a few minutes.





SIZE GUIDE

Body Measurement Guide

Biz Collection apparel sizes are designed to fit average industry standards for the provided body measurements.

Please use this handy Body Measurement Guide to compare your own measurements and help you determine which size to order.

LADIES SIZING

HOW TO MEASURE

Bust Measure under your arms around the fullest part of your chest.

- Waist Measure around the narrowest part of your torso.
- Stand with heels apart and measure around the fullest Hippart of the hip and bottom area.

pare	~	0110	mp	correct of	00000111	


SIZE	0	2	4	6	8	10	12	14	16	18	20	22	24	
ALPHA SIZE	xxs	\mathbf{xs}	\mathbf{XS}/\mathbf{S}	\mathbf{S}	м	M-L	\mathbf{L}	L-XL	\mathbf{XL}	$2 \mathrm{XL}$	$2\text{-}3\mathrm{XL}$	$3 \mathrm{XL}$		
BUST (IN)	30.5	31	33	35	37	39	41	43.5	45.5	47.5	49.5	51.5	54	
WAIST (IN)	23	24	26	28	30	32	34	36.5	38.5	40.5	42.5	44.5	47	
HIP (IN)	34	35	37	39	41	43	45	47.5	49.5	51.5	53.5	55.5	58	

MENS SIZING

HOW TO MEASURE

- *Neck* Measure around the base of your neck with one finger between neck and tape measure
- Chest Measure under your arms around the fullest part of your chest.
- Waist Measure around your natural waistline holding one finger between tape measure and body.

SIZE	xxs	\mathbf{xs}	\mathbf{S}	м	L	XL	$2 \mathrm{XL}$	$3 \mathrm{XL}$	$4 \mathrm{XL}$	$5 \mathrm{XL}$	6XL		
CHEST (IN)	34	36	38	40	42	44	46	48	50	52	54		
NECK (IN)	13.5	14	15	16	17	17.5	18	19	19.5	20.5	20.5		
SIZE (PANTS)	28R	30R	32R	34R	36R	38R	40R	42R	44R	46R	48R	50R	52R
ALPHA SIZE	xxs	\mathbf{xs}	\mathbf{S}	м	L	XL	$2 \mathrm{XL}$	$3 \mathrm{XL}$	$4 \mathrm{XL}$	$5 \mathrm{XL}$			
WAIST (CM)	72	77	82	87	92	97	102	107	112	117	122	127	132
WAIST (IN)	28	30	32	34	36	38	40	42	44	46	48	50	52



GARMENT SPEC

Garment to Garment

compare your own garment size

measuring the ½ chest of your

garment (layed flat, measured

side seam to side seam) and

Please refer to the individual garment measurements shown for each style to determine your garment to garment size

For more information on the styles featured in this catalogue,

please visit our website

All measurements in this catalogue are approximate and are for reference only. This size chart is a guide only and sizing may vary according to the style, fabric and fit of the actual garment.

Waist specifications are measured at the natural waist specifications are measured at the nature waist which are to be considered even though garments will generally fit lower

Additional accessories and footwear shown

throughout are stylists own.

www.bizcollection.ca

1cm below the sleeve join, from

Comparison

compare it to ours.

comparison.

An alternate method is to

to ours. You can do this by

SHIMME	R 10	0% Pol	yester S	Satin										-(NEW)
S313LT Ladies	Blou	ise (Semi-Fi	itted)										\smile
SIZE	2	4	6	8	10	12	14	16	18	20	22			
1/2 CHEST (IN)	17.5	18.5	19.4	20.4	21.4	22.4	23.4	24.4	25.4	26.4	27.4			
S314LS Ladies	Tie	Necl	k To	p (Sei	mi-Fitt	ed)								
SIZE	2	4	6	8	10	12	14	16	18	20	22			
1/2 CHEST (IN)	16.5	17.9	18.9	19.9	20.8	21.8	22.8	23.8	24.8	25.8	26.7			
CHIC 100% P	olyester I	nterloc	k Knit	- Easy	Care									NEW
K315LS Ladies	s Top	(Semi	-Fitted	.)										NEW
SIZE	2	4	6	8	10	12	14	16	18	20	22			
1/2 CHEST (IN)	17.3	18.1	18.9	19.6	20.5	21.2	22	22.8	23.6	24.4	25.2			
PRESTO	N 65%	6 Polye	ster 35	% Cott	on - Ea	sy Iron	L							NEW
S312ML Mens	Long	g Sle	eve	(Classi	c Fit)									
SIZE	s	м	L	XL	2XL	3X1	4XL	$5 \mathrm{XL}$						
1/2 CHEST (IN)	21.7	22.4	23.2	24.8	26	27.6	29.1	30.7						
S312LT Ladies	3/4	Slee	ve (s	emi-Fit	tted)									
SIZE	2	4	6	8	10	12	14	16	18	20				
1/2 CHEST (IN)	17.9	18.9	19.9	20.9	21.9	22.8	23.8	24.8	25.8	26.8	_			
DALTON S522ML Mens												ic Fit)		NEW
SIZE	xs	\mathbf{S}	м	L	XL	$2 \mathrm{XL}$	3XL	$4 \mathrm{XL}$	$5 \mathrm{XL}$					
NECK (IN)	14.9	15.7	16.5	17.3	18.1	18.9	19.7	20.4	21.7					
1/2 CHEST (IN)	20.8	21.7	22.4	23.2	24.8	26	27.6	29	30.7					
S522LL Ladies	Long	g Sle	eve,	S52	2LS	Lac	lies	Shor	rt Sl	eeve	e (Semi	-Fitted)	
SIZE	2	4	6	8	10	12	14	16	18	20	22			
1/2 CHEST (IN)	17.9	18.9	19.9	20.9	21.9	22.8	23.8	24.8	25.8	26.8	27.7			
DETROIT	Г С.	AR	GG	D 65	% Poly	rester 3	5% Vis	cose - I	Dupont	™ Teflo	n® stair	ı releas	e	
BS520ML Mei	ns Ca	rgo	Pan	t (Eas	y Fit)									-(NEW
SIZE	28	30	32	34	36	38	40	42	44	46	48	50	52	
WAIST (IN)	28	30	32	34	36	38	40	42	44	46	48	50	52	
INLEG (IN)	32	32	32	32	32	32.7	32.7	32.7	32.7	32.7	32.7	32.7	32.7	
BS520LL Ladi	es Ca	rgo	Pan	t (Rel	axed F	it)								
SIZE	2	4	6	8	10	12	14	16	18	20	22	24		
WAIST (IN)	28.7	30.7	32.7	34.7	36.6	38.6	41.3	43.3	45.3	47.3	49.2	51.2		

SIZE 2 4 6 8 10 12 14 16 18 20 22 1/2 CHEST (IN) 16.5 17.9 18.9 19.9 20.8 21.8 22.8 23.8 24.8 25.8 26.7 CHIC 100% Polyester Interlock Knit - Easy Care 100% Polyester Interlock Knit - Easy Care 1 16 18 20 22 SIZE 2 4 6 8 10 12 14 16 18 20 22 I/2 CHEST (IN) 17.3 18.1 18.9 19.6 20.5 21.2 22 22.8 23.6 24.4 25.2 PRESTON 65% Polyester 35% Cotton - Easy Iron 65% Polyester 35% Cotton - Easy Iron 65% 21.2 22 22.8 23.6 24.4 25.2 SIZE S M L XL 2XL 3XJ 4XL 5XL SIZE S M L XL 2XL 2X.1 3X.1 5XL 5 SIZE S M L XL 2XL	ZE 2 4 6 8 10 12 14 16 18 20 21 2 CHEST (IN) 17.5 18.5 19.4 20.4 21.4 22.4 23.4 24.4 26.4 26.4 27.4 CHEST (IN) 17.5 18.5 19.4 20 12 14 16 18 20 22 CHEST (IN) 16.5 17.9 18.9 19.9 20.8 21.8 28.8 24.8 25.8 26.7 CHEST (IN) 16.5 17.9 18.9 19.9 20.8 21.8 28.8 24.8 25.8 26.7 CHEST (IN) 16.5 17.9 18.9 19.9 20.5 21.2 22 23.8 24.8 26.7 CHEST (IN) 17.3 18.1 18.9 19.6 20.5 21.2 22 22.8 23.6 24.4 25.2 CHEST (IN) 11.7 24.8 24 25.8 25.8 25.2 CHEST (IN) 21.7 <	SHIMME														-(NEW						
1/2 CHEST (IN) 17.5 18.5 19.4 20.4 21.4 22.4 23.4 24.4 25.4 26.4 27.4 S314LS Ladies Tie Neck Top (semi-Fitted) SIZE 2 4 6 8 10 12 14 16 18 20 22 1/2 CHEST (IN) 16.5 17.9 18.9 19.9 20.8 21.8 23.8 24.8 25.8 26.7 CHIC 100% Polyester Interlock Knit - Easy Care KIISLS Ladies Top (semi-Fitted) SIZE 2 4 6 8 10 12 14 16 18 20 22 (A 6 8 10 12 14 16 18 20 22 SIZE 2 4 6 8 10 12 14 16 18 20 22 SIZE S M L XL 2XL 3XL 4XL 5XL 2X. SIZE S M L XL <th>2 CHEST (IN) 17.5 18.5 19.4 20.4 21.4 22.4 23.4 24.4 25.4 26.4 27.4 14LS Ladies Tie Neck Top (Semi-Fitted) Image: Semi-Fitted) Image: Semi-Fitted) Image: Semi-Fitted) 2E 2 4 6 8 10 12 14 16 18 20 22 2 CHEST (IN) 16.5 17.9 18.9 19.9 20.8 21.8 23.8 24.8 26.7 HIC 100% Polyester Interlock Knit - Easy Care (NEW Top (Semi-Fitted) Ze 2 4 6 8 10 12 14 16 18 20 22 21 Kind) Zet Signal-Fitted) Zet Signal-Fitted) <t< th=""><th>S313LT Ladies</th><th>s Blou</th><th>ise (s</th><th>Semi-Fi</th><th>itted)</th><th></th><th></th><th></th><th></th><th></th><th></th><th></th><th></th><th></th><th>\smile</th></t<></th>	2 CHEST (IN) 17.5 18.5 19.4 20.4 21.4 22.4 23.4 24.4 25.4 26.4 27.4 14LS Ladies Tie Neck Top (Semi-Fitted) Image: Semi-Fitted) Image: Semi-Fitted) Image: Semi-Fitted) 2E 2 4 6 8 10 12 14 16 18 20 22 2 CHEST (IN) 16.5 17.9 18.9 19.9 20.8 21.8 23.8 24.8 26.7 HIC 100% Polyester Interlock Knit - Easy Care (NEW Top (Semi-Fitted) Ze 2 4 6 8 10 12 14 16 18 20 22 21 Kind) Zet Signal-Fitted) Zet Signal-Fitted) <t< th=""><th>S313LT Ladies</th><th>s Blou</th><th>ise (s</th><th>Semi-Fi</th><th>itted)</th><th></th><th></th><th></th><th></th><th></th><th></th><th></th><th></th><th></th><th>\smile</th></t<>	S313LT Ladies	s Blou	ise (s	Semi-Fi	itted)										\smile						
S314LS Ladies Tie Neck Top (Semi-Fitted) SIZE 2 4 6 8 10 12 14 16 18 20 22 1/2 CHEST (IN) 16.5 17.9 18.9 19.9 20.8 21.8 22.8 23.8 24.8 25.8 26.7 CHIIC 100% Polyester Interlock Knit - Easy Care K315LS Ladies Top (Semi-Fitted) SIZE 2 4 6 8 10 12 14 16 18 20 22 SIZE 2 4 6 8 10 12 14 16 18 20 22 SIZE 2 4 6 8 10 12 14 16 18 20 2 SI2E S M L	14LS Ladies Tie Neck Top (Semi-Fitted) ZE 2 4 6 8 10 12 14 16 18 20 22 2 CHEST (IN) 16.5 17.9 18.9 19.9 20.8 21.8 22.8 23.8 24.8 26.8 26.7 HIC 100% Polyester Interlock Knit - Easy Care NEW SIGE Top (Semi-Fitted) Ze 2 4 6 8 10 12 14 16 18 20 22 CHEST (IN) 17.3 18.1 18.9 19.6 20.5 21.2 22 22.8 23.6 24.4 25.2 RESTON Olyester 35% Cotton - Easy Iron NEW IZE S M L XL 2XL 3XI 4XL 5XL Ze M N L NEW IZE S N L NEW Ze M <th colsp<="" th=""><th>SIZE</th><th>2</th><th>4</th><th>6</th><th>8</th><th>10</th><th>12</th><th>14</th><th>16</th><th>18</th><th>20</th><th>22</th><th></th><th></th><th></th></th>	<th>SIZE</th> <th>2</th> <th>4</th> <th>6</th> <th>8</th> <th>10</th> <th>12</th> <th>14</th> <th>16</th> <th>18</th> <th>20</th> <th>22</th> <th></th> <th></th> <th></th>	SIZE	2	4	6	8	10	12	14	16	18	20	22								
1/2 CHEST (IN) 16.5 17.9 18.9 19.9 20.8 21.8 22.8 23.8 24.8 25.8 26.7 CHIC 100% Polyester Interlock Knit - Easy Care K315LS Ladies Top (Semi-Fitted) SIZE 2 4 6 8 10 12 14 16 18 20 22 1/2 CHEST (IN) 17.3 18.1 18.9 19.6 20.5 21.2 22 22.8 23.6 24.4 25.2 PRESTON 65% Polyester 35% Cotton - Easy Iron SI2E S M L XL 2XL 3X1 4XL 5XL SI2E S M L XL 2XL 3X1 4XL 5XL SI2E S M L XL 2XL 3X1 4XL 5XL SI2E S Idea is a 10 12 14 16 18 20 Idea is 10 Ide	ZE 2 4 6 8 10 12 14 16 18 20 22 2 CHEST (N) 16.5 17.9 18.9 19.9 20.8 21.8 23.8 24.8 25.8 26.7 HIC 100% Polyester Interlock Knit - Easy Care NEW ISING Marked State NEW ISING Marked State ISING Marked State ISING Marked State NEW ISING Marked State ISING Marked State	1/2 CHEST (IN)	17.5	18.5	19.4	20.4	21.4	22.4	23.4	24.4	25.4	26.4	27.4									
1/2 CHEST (IN) 16.5 17.9 18.9 19.9 20.8 21.8 22.8 23.8 24.8 25.8 26.7 CHIC 100% Polyester Interlock Knit - Easy Care K315LS Ladies Top (Semi-Fitted) SIZE 2 4 6 8 10 12 14 16 18 20 22 1/2 CHEST (IN) 17.3 18.1 18.9 19.6 20.5 21.2 22 22.8 23.6 24.4 25.2 PRESTON 65% Polyester 35% Cotton - Easy Iron SI2E S M L XL 2XL 3X1 4XL 5XL SI2E S M L XL 2XL 3X1 4XL 5XL SI2E S M L XL 2XL 3X1 4XL 5XL SI2E S Idea is a 10 12 14 16 18 20 Idea is 10 Ide	2 CHEST (IN) 16.5 17.9 18.9 19.9 20.8 21.8 22.8 23.8 24.8 25.8 26.7 HIC 100% Polyester Interlock Knit - Easy Care ISLS Ladies Top (Semi-Fitted) ZE 2 4 6 8 10 12 14 16 18 20 22 2 CHEST (IN) 17.3 18.1 18.9 19.6 20.5 21.2 22 22.8 23.6 24.4 25.2 RESTON 65% Polyester 35% Cotton - Easy Iron NEW ZIE 8 10 12 14 16 18 20 2 RESTON 65% Polyester 35% Cotton - Easy Iron NEW ILT Ladies 3/4 SIEVEV (Classic Fit) ZE 2 4 6 8 10 12 14 16 18 20 20 2 (NEST (IN) 17.9 18.9 19.9 20.9 21.9 22.8 23.8 24.8 25.8 26	S314LS Ladies	s Tie I	Necł	c To	\mathbf{p} (See	mi-Fitt	ed)														
STILE 00% Polyester Interlock Knit - Easy Care STEK 2 4 6 8 10 12 14 16 18 20 21 STEE 2 2 14 16 18 20 2 1/2 CHEST (IN) 17.3 18.1 18.9 10.0 2 2 2 2 2 2 2 2 2 2 2 2 2 2 2 2 2 <th 2"2"2"2"2"2"2"2"2"2"2"2"2"2"2"2"2"2"<="" colspan="6" td=""><td>HIC 100% Polyester Interlock Knit - Easy Care NEW Status Top (Semi-Fitted) Ze 2 4 6 8 10 12 14 16 18 20 22 ZE 2 4 6 8 10 12 14 16 18 20 22 CHESTON 18.9 10.0 12 14 16 18 20 22 CHESTON 65% Polyester 35% Cotton - Easy Iron NEW IZE 8 M L XL 2XL Z 0 2 2.0 IZE 8 M L XL 2.0 2.0 2.0 2.0 <t< td=""><td>SIZE</td><td>2</td><td>4</td><td>6</td><td>8</td><td>10</td><td>12</td><td>14</td><td>16</td><td>18</td><td>20</td><td>22</td><td></td><td></td><td></td></t<></td></th>	<td>HIC 100% Polyester Interlock Knit - Easy Care NEW Status Top (Semi-Fitted) Ze 2 4 6 8 10 12 14 16 18 20 22 ZE 2 4 6 8 10 12 14 16 18 20 22 CHESTON 18.9 10.0 12 14 16 18 20 22 CHESTON 65% Polyester 35% Cotton - Easy Iron NEW IZE 8 M L XL 2XL Z 0 2 2.0 IZE 8 M L XL 2.0 2.0 2.0 2.0 <t< td=""><td>SIZE</td><td>2</td><td>4</td><td>6</td><td>8</td><td>10</td><td>12</td><td>14</td><td>16</td><td>18</td><td>20</td><td>22</td><td></td><td></td><td></td></t<></td>						HIC 100% Polyester Interlock Knit - Easy Care NEW Status Top (Semi-Fitted) Ze 2 4 6 8 10 12 14 16 18 20 22 ZE 2 4 6 8 10 12 14 16 18 20 22 CHESTON 18.9 10.0 12 14 16 18 20 22 CHESTON 65% Polyester 35% Cotton - Easy Iron NEW IZE 8 M L XL 2XL Z 0 2 2.0 IZE 8 M L XL 2.0 2.0 2.0 2.0 <t< td=""><td>SIZE</td><td>2</td><td>4</td><td>6</td><td>8</td><td>10</td><td>12</td><td>14</td><td>16</td><td>18</td><td>20</td><td>22</td><td></td><td></td><td></td></t<>	SIZE	2	4	6	8	10	12	14	16	18	20	22			
Size 2 4 6 8 10 12 14 16 18 1 SIZE 2 4 6 8 10 12 14 16 18 1 I/2 CHEST (IN) 17.3 18.1 18.9 19.6 20.2 22.8 23.6 24.4 25.5 SIZE S M L XI 3XI 4XI 5XI SIZE S M L XI 3XI 4XI 5XI SIZE S M XI 3XI 4XI 5 10 12 14 16 18 20 <th< td=""><td>NEW Sector NEW Sector Sector Sector Sector Sector Sector Sector Colspan="12">Sector Colspan="12">Sector Colspan="12">Sector Sector Colspan="12">Sector Colspan="12">Sector Colspan="12">Sector Colspan="12">Colspan="12">Sector Colspan="12">Colspan="12">Sector Colspan="12">Sector Colspan="12">Sector Colspan="12">Sector Colspan="12">Sector Colspan="12">Sector Colspan="12">Sector Colspan="12">Sector Colspan="12">Sector Colspan="12">Sector Sector Sector Sector Sector Sector</td><td>1/2 CHEST (IN)</td><td>16.5</td><td>17.9</td><td>18.9</td><td>19.9</td><td>20.8</td><td>21.8</td><td>22.8</td><td>23.8</td><td>24.8</td><td>25.8</td><td>26.7</td><td>-</td><td></td><td></td></th<>	NEW Sector NEW Sector Sector Sector Sector Sector Sector Sector Colspan="12">Sector Colspan="12">Sector Colspan="12">Sector Sector Colspan="12">Sector Colspan="12">Sector Colspan="12">Sector Colspan="12">Colspan="12">Sector Colspan="12">Colspan="12">Sector Colspan="12">Sector Colspan="12">Sector Colspan="12">Sector Colspan="12">Sector Colspan="12">Sector Colspan="12">Sector Colspan="12">Sector Colspan="12">Sector Colspan="12">Sector Sector Sector Sector Sector Sector	1/2 CHEST (IN)	16.5	17.9	18.9	19.9	20.8	21.8	22.8	23.8	24.8	25.8	26.7	-								
SIZE 2 4 6 8 10 12 14 16 18 20 22 1/2 CHEST (IN) 17.3 18.1 18.9 19.6 20.5 21.2 22 22.8 23.6 24.4 25.2 PRESTON GSW Polyester 35% Cotton - Easy Iron SI2E S Velocity Polyester 35% Cotton - Easy Iron SI2E S M L XL 2XL 3X1 4XL 5XL 1/2 CHEST (IN) 21.7 22.4 23.2 24.8 26 27.6 29.1 30.7 SI2E S M L XL 2XL 3X1 4XL 5XL SI2E S M L XL 2XL 23.8 24.8 20 I/2 CHEST (IN) 17.9 18.9 19.9 20.9 21.9 22.8 23.8 24.8 26.8 SZ2ML Mens SZE SZE SZE SZE S	ZE 2 4 6 8 10 12 14 16 18 20 22 2 CHEST (IN) 17.3 18.1 18.9 10.6 20.5 21.2 22 22.8 23.6 24.4 25.2 RESTON 65% Polyester 35% Cotton - Easy Iron INEW IZML Mens Long Slevve (Classic Fit) Ze 8 M L XL 2XL 3X1 4XL 5XL 2 CHEST (IN) 21.7 22.4 23.2 24.8 26 27.6 29.1 30.7 ILIT Ladies 3/4 Slevve (Semi-Fitted) ZE 2 4 6 8 10 12 14 16 16 ZE 2 4 6 8 10 12 14 16 18 ZE 2 2 <th 2"2"2"2"2"2"2"2"2"2"2"2"2"2"2"2"2"2"<="" colspan="6" td=""><td>CHIC 100% P</td><td>olyester I</td><td>nterloc</td><td>k Knit</td><td>- Easy</td><td>Care</td><td></td><td></td><td></td><td></td><td></td><td></td><td></td><td></td><td>NEW</td></th>	<td>CHIC 100% P</td> <td>olyester I</td> <td>nterloc</td> <td>k Knit</td> <td>- Easy</td> <td>Care</td> <td></td> <td></td> <td></td> <td></td> <td></td> <td></td> <td></td> <td></td> <td>NEW</td>						CHIC 100% P	olyester I	nterloc	k Knit	- Easy	Care									NEW
1/2 CHEST (IN) 17.3 18.1 18.9 19.6 20.5 21.2 22 22.8 23.6 24.4 25.2 PRESTON 65% Polyester 35% Cotton - Easy Iron SJ12ML Mens USE VE UClassic Fit SIZE S M L XL 2XL 3X1 4XL 5XL 1/2 CHEST (IN) 21.7 22.4 23.2 24.8 26 27.6 29.1 30.7 SJ2LT Ladies 3/4 Sleeve (Semi-Fitted) SIZE 2 4 6 8 10 12 14 16 18 20 1/2 CHEST (IN) 17.9 18.9 19.9 20.9 21.9 22.8 23.8 24.8 25.8 26.8 SIZE SUEVEV SUEVEV SUEVEV SUEVEN SUEVEN SUEVE SUEVE SUEVE SUEVE SUEVE SUEVE SUEVE SUEVEN SUEV	2 CHEST (IN) 17.3 18.1 18.9 19.6 20.5 21.2 22 22.8 23.6 24.4 25.2 RESTON 65% Polyester 35% Cotton - Easy Iron IZML Mens USE	K315LS Ladie	s Top	(Semi-	-Fitted)																
Size s M L XL 2XL 3X1 4XL 5XL Size s M L XL 2XL 3X1 4XL 5XL Size s M L XL 2XL 3X1 4XL 5XL Size s M L XL 2XL 3X1 4XL 5XL 1/2 CHEST (IN) 21.7 22.4 23.2 24.8 26 27.6 29.1 30.7 Size 2 4 6 8 10 12 14 16 18 20 1/2 CHEST (IN) 17.9 18.9 19.9 20.9 21.9 22.8 23.8 24.8 25.8 26.8 DALTON 65% Polyester 35% Cotton - Wrinkle resistant, Dupont ⁵⁶ Teflon ⁶ stain release (Inclusion for the stain release) (Inclusion for the stain release) Size XS M L XL 2XL 3XL 4XL 5XL NECK (IN) 14.9 15.7 16.5 17.3 18.1 18.9 19.7 20.4 21.	RESTON 65% Polyester 35% Cotton - Easy Iron NEW IZML Mens Lorg Sleeve (Classic Fit) ZE 8 M L XI 3XI 4 XI 5 XI 5 XI ZE 2 4 6 8 10 12 14 16 18 20 ZE 2 4 6 8 12 14 16 18 20 ZE 2 4 6 8 2 12 14 16 18 2 ZE XS	SIZE	2	4	6	8	10	12	14	16	18	20	22									
S312ML Mens Long Sleeve (Classic Fit) SIZE S M L XL 2XL 3XI 4XL 5XL 1/2 CHEST (IN) 21.7 22.4 23.2 24.8 26 27.6 29.1 30.7 S312LT Ladies 3/4 Sleeve (Semi-Fitted) SIZE 2 4 6 8 10 12 14 16 18 20 1/2 CHEST (IN) 17.9 18.9 19.9 20.9 21.9 22.8 23.8 24.8 25.8 26.8 DALTON 65% Polyester 35% Cotton - Wrinkle resistant, Dupont ⁷⁶ Teflon ⁹ stain release (Classic Fit) SIZE XS S M L XL 2XL 3XL 4XL 5XL MECK (IN) 14.9 15.7 16.5 17.3 18.1 18.9 19.7 20.4 21.7	NEW 12ML Mens Long Sleeve (Classic Fit) ZE S M L XL 2XL 3Xl 4XL 5XL 2 CHEST (IN) 21.7 22.4 23.2 24.8 26 27.6 29.1 30.7 12LT Ladies 3/4 Sleeve (Semi-Fitted) ZE 2 4 6 8 10 12 14 16 18 20 2 CHEST (IN) 17.9 18.9 19.9 20.9 21.9 22.8 23.8 24.8 25.8 26.8 ALTTON 65% Polyester 35% Cotton - Wrinkle resistant, Dupont ¹⁶ Teflon® stain release NEW ALTON 65% Polyester 35% Cotton - Wrinkle resistant, Dupont ¹⁶ Teflon® stain release NEW COLONIN 17.9 18.9 19.9 20.4 21.7 ZE XS S Cotton - Wrinkle resistant, Dupont ¹⁶ Teflon® stain release NEW ZE XS S ZE S M <th col<="" td=""><td>1/2 CHEST (IN)</td><td>17.3</td><td>18.1</td><td>18.9</td><td>19.6</td><td>20.5</td><td>21.2</td><td>22</td><td>22.8</td><td>23.6</td><td>24.4</td><td>25.2</td><td></td><td></td><td></td></th>	<td>1/2 CHEST (IN)</td> <td>17.3</td> <td>18.1</td> <td>18.9</td> <td>19.6</td> <td>20.5</td> <td>21.2</td> <td>22</td> <td>22.8</td> <td>23.6</td> <td>24.4</td> <td>25.2</td> <td></td> <td></td> <td></td>	1/2 CHEST (IN)	17.3	18.1	18.9	19.6	20.5	21.2	22	22.8	23.6	24.4	25.2								
S312ML Mens Long Sleeve (Classic Fit) SIZE S M L XL 2XL 3XI 4XL 5XL 1/2 CHEST (IN) 21.7 22.4 23.2 24.8 26 27.6 29.1 30.7 S312LT Ladies 3/4 Sleeve (Semi-Fitted) SIZE 2 4 6 8 10 12 14 16 18 20 1/2 CHEST (IN) 17.9 18.9 19.9 20.9 21.9 22.8 23.8 24.8 25.8 26.8 DALTON 65% Polyester 35% Cotton - Wrinkle resistant, Dupont ⁷⁶ Teflon ⁹ stain release (Classic Fit) SIZE XS S M L XL 2XL 3XL 4XL 5XL MECK (IN) 14.9 15.7 16.5 17.3 18.1 18.9 19.7 20.4 21.7	NEW 12ML Mens Long Sleeve (Classic Fit) ZE S M L XL 2XL 3Xl 4XL 5XL 2 CHEST (IN) 21.7 22.4 23.2 24.8 26 27.6 29.1 30.7 12LT Ladies 3/4 Sleeve (Semi-Fitted) ZE 2 4 6 8 10 12 14 16 18 20 2 CHEST (IN) 17.9 18.9 19.9 20.9 21.9 22.8 23.8 24.8 25.8 26.8 ALTTON 65% Polyester 35% Cotton - Wrinkle resistant, Dupont ¹⁶ Teflon® stain release NEW ALTON 65% Polyester 35% Cotton - Wrinkle resistant, Dupont ¹⁶ Teflon® stain release NEW COLONIN 17.9 18.9 19.9 20.4 21.7 ZE XS S Cotton - Wrinkle resistant, Dupont ¹⁶ Teflon® stain release NEW ZE XS S ZE S M <th col<="" td=""><td>PRESTO</td><td>N 65%</td><td>Polves</td><td>ster 35^o</td><td>% Cott</td><td>on - Ea</td><td>sv Iron</td><td></td><td></td><td></td><td></td><td></td><td></td><td></td><td>\bigcap</td></th>	<td>PRESTO</td> <td>N 65%</td> <td>Polves</td> <td>ster 35^o</td> <td>% Cott</td> <td>on - Ea</td> <td>sv Iron</td> <td></td> <td></td> <td></td> <td></td> <td></td> <td></td> <td></td> <td>\bigcap</td>	PRESTO	N 65%	Polves	ster 35 ^o	% Cott	on - Ea	sv Iron								\bigcap					
SIZESMLXL2XL3XL4XL5XL1/2 CHEST (IN)21.722.423.224.82627.629.130.7SIZE24681012141618201/2 CHEST (IN)17.918.919.920.921.923.824.825.826.8DALTON65% Polyester Structure	ZESMLXL2XL3X14XL5XL2 CHEST (IN)21.722.423.224.82627.629.130.7ILLT Ladies 3/4 SterverZE24681012141618202 CHEST (IN)17.918.919.920.921.922.823.824.825.826.8CHEST (IN)17.918.919.920.921.922.823.824.825.826.8CHEST (IN)17.918.919.920.921.922.823.824.825.826.8CHEST (IN)17.918.919.920.921.922.823.824.825.826.8CHEST (IN)17.918.919.920.921.922.823.824.825.826.8CHEST (IN)16.918.919.920.921.922.823.824.825.826.8CHEST (IN)16.917.916.517.318.118.919.720.421.72 CHEST (IN)14.915.716.517.318.118.919.720.421.72 CHEST (IN)20.821.724.82627.62930.724.9CHEST (IN)20.421.724.8262627.62930.7CHEST (IN)<							-								-(NEV						
1/2 CHEST (IN) 21.7 22.4 23.2 24.8 26 27.6 29.1 30.7 S312LT Ladies 3/4 Sleeve (Semi-Fitted) SIZE 2 4 6 8 10 12 14 16 18 20 1/2 CHEST (IN) 17.9 18.9 19.9 20.9 21.9 22.8 23.8 24.8 25.8 26.8 DALTON 65% Polyester 35% Cotton - Wrinkle resistant, Dupont ¹⁶ Teflon® stain release (Inclusion of the stain release) Size XS S M L XL 2XL 3XL 4XL 5XL NECK (IN) 14.9 15.7 16.5 17.3 18.1 18.9 19.7 20.4 21.7	2 CHEST (IN) 21.7 22.4 23.2 24.8 26 27.6 29.1 30.7 12LT Ladies 3/4 5 5 5 5 5 5 10 12 14 16 18 20 2 4 6 8 10 12 14 16 18 20 2 17.9 18.9 19.9 20.9 21.9 22.8 23.8 24.8 25.8 26.8 ALTON 65% Polyester 30.9 20.9 21.9 22.8 23.8 24.8 25.8 26.8 ALTON 17.9 18.9 19.9 20.9 21.9 22.8 23.8 24.8 25.8 26.8 ALTON 65% Polyester SUCHARINE Vertain Polyoester Vertain Polyoester Vertain Polyoester Vertain Polyoester Vertain Polyoester 22ML Mens Long 8 M L XL 2XL 3XL 4XL 5XL 26 N 14.9 15.7 16.5 17.3 18.1 18.9 19.7 <td>S312ML Mens</td> <td>Long</td> <td>g Sle</td> <td>eve</td> <td>(Classi</td> <td>c Fit)</td> <td></td> <td></td> <td></td> <td></td> <td></td> <td></td> <td></td> <td></td> <td></td>	S312ML Mens	Long	g Sle	eve	(Classi	c Fit)															
S312LT Ladies 3/4 Sleeve (Semi-Fitted) SIZE 2 4 6 8 10 12 14 16 18 20 1/2 CHEST (IN) 17.9 18.9 19.9 20.9 21.9 22.8 23.8 24.8 25.8 26.8 DALTON 65% Polyester 35% Cotton - Wrinkle resistant, Dupont [™] Teflon® stain release [] S522ML Mens Long Sleeve, S522WS Nerns Short Sleeve (Classic Fit) SIZE XS S M L XL 2XL 3XL 4XL 5XL NECK (IN) 14.9 15.7 16.5 17.3 18.1 18.9 19.7 20.4 21.7	I2LT Ladies 3/4 Sleeve (Semi-Fitted) ZE 2 4 6 8 10 12 14 16 18 20 2 CHEST (IN) 17.9 18.9 19.9 20.9 21.9 22.8 23.8 24.8 25.8 26.8 ALTON 65% Polyester 35% Cotton - Wrinkle resistant, Dupont ¹⁶ Teflon® stain release NEW Z2ML Mens Stortor - Wrinkle resistant, Dupont ¹⁶ Teflon® stain release XS S M L XL 2XL 3XL 4XL 5XL ZEML Mens S N L XL 2XL 3XL 4XL 5XL ZEK (IN) 14.9 15.7 16.5 17.3 18.1 18.9 19.7 20.4 21.7 2 CHEST (IN) 20.8 21.7 22.4 23.2 24.8 26 27.6 29 30.7 ZELL Ladies Long Kincolspan="6">Kincolspan= 6 2 4 6 8 10 12 14 16	SIZE	S	м	L	XL	2XL	3X1	4XL	5XL												
SIZE 2 4 6 8 10 12 14 16 18 20 1/2 CHEST (IN) 17.9 18.9 19.9 20.9 21.9 22.8 23.8 24.8 25.8 26.8 DALTON 65% Polyester 35% Cotton - Wrinkle resistant, Dupont [™] Teflon® stain release Size Xs s M L XL 2XL 3XL 4XL 5XL NECK (IN) 14.9 15.7 16.5 17.3 18.1 18.9 19.7 20.4 21.7	ZE 2 4 6 8 10 12 14 16 18 20 2 CHEST (IN) 17.9 18.9 19.9 20.9 21.9 22.8 23.8 24.8 25.8 26.8 ALTON 65% Polyester JSK Cottor - Wrinkle resistant, Dupont ¹⁶ Felore ⁸ stain release New Z2ML Mees Lorge Status Status 3XL 4XL 5XL ZE XS S M L XL 2XL 3XL 4XL 5XL ZE XS S M L XL 2XL 3XL 4XL 5XL 2 CHEST (IN) 16.9 16.5 17.3 18.1 18.9 19.7 20.4 21.7 21.4 2 CHEST (IN) 20.8 21.7 22.4 23.2 24.8 26 27.6 29 30.7 2 CHEST (IN) 20.8 21.7 22.4 23.2 24.8 26 27.6 29 30.7 2 CHEST (IN) 20 4 6 8 10 12 14 16 18	1/2 CHEST (IN)	21.7	22.4	23.2	24.8	26	27.6	29.1	30.7												
1/2 CHEST (IN) 17.9 18.9 19.9 20.9 21.9 22.8 23.8 24.8 25.8 26.8 DALTON 65% Polyester 35% Cotton - Wrinkle resistant, Dupont [™] Teflon [®] stain release (1) S522ML Mens Long Sleeve, S522MS Mens Short Sleeve (Classic Fit) SIZE XS S M L XL 2XL 3XL 4XL 5XL NECK (IN) 14.9 15.7 16.5 17.3 18.1 18.9 19.7 20.4 21.7	2 CHEST (IN) 17.9 18.9 19.9 20.9 21.9 22.8 23.8 24.8 25.8 26.8 ALTON 65% Polyester 35% Cotton - Wrinkle resistant, Duport [™] Teflon® stain release NEW 22ML Mens Long SS 22-VIS VISURIA Stain release NEW ZE XS S M L XL 2XL 3XL 4XL 5XL 2 CHEST (IN) 14.9 15.7 16.5 17.3 18.1 18.9 19.7 20.4 21.7 2 CHEST (IN) 20.8 21.7 22.4 23.2 24.8 26 27.6 29 30.7 2 CHEST (IN) 20.8 21.7 22.4 23.2 24.8 26 27.6 29 30.7 2 CHEST (IN) 20.8 21.7 22.4 23.2 24.8 26 27.6 29 30.7 2 CHEST (IN) 2 4 6 8 10 12 14 16 18 20 22	S312LT Ladies	3/4	Slee	ve (S	emi-Fit	tted)															
DALTON 65% Polyester 35% Cotton - Wrinkle resistant, Dupont ¹⁶ Teflon® stain release S522ML Mens Long Sleeve, S522MS Mens Short Sleeve (Classic Fit) SIZE XS S M L XL $3XL$ $4XL$ Short Sleeve (Classic Fit) SIZE XS S M L $2XL$ $3XL$ $4XL$ $5XL$ NECK (IN) 14.9 15.7 16.5 17.3 18.1 18.9 19.7 20.4 21.7	ALTON 65% Polyester 35% Cotton - Wrinkle resistant, Dupont ⁵⁶ Teflon® stain release NEW 22ML Mens Site verter Site verter Site verter (Classic Fit) ZE XS 8 M L VERSE Site verter (Classic Fit) ZE XS N NEW ZE XS N NEW ZE XS S VERSE VE	SIZE	2	4	6	8	10	12	14	16	18	20										
S522ML Mens Long Sleeve, S522MS Mens Short Sleeve (Classic Fit) SIZE XS S M L XL 2XL 3XL 4XL 5XL NECK (IN) 14.9 15.7 16.5 17.3 18.1 18.9 19.7 20.4 21.7	Z2ML Mens Long Sleeve, S522MS Mens Short Sleeve (Classic Fit) ZE XS S M L XL 2XL 3XL 4XL 5XL SCK (IN) 14.9 15.7 16.5 17.3 18.1 18.9 19.7 20.4 21.7 2 CHEST (IN) 20.8 21.7 22.4 23.2 24.8 26 27.6 29 30.7 22LLL Ladies Long Sleeve, S522LS Ladies Short Sleeve (Semi-Fitted) ZE 2 4 6 8 10 12 14 16 18 20 22	1/2 CHEST (IN)	17.9	18.9	19.9	20.9	21.9	22.8	23.8	24.8	25.8	26.8										
NECK (IN) 14.9 15.7 16.5 17.3 18.1 18.9 19.7 20.4 21.7	2CK (IN) 14.9 15.7 16.5 17.3 18.1 18.9 19.7 20.4 21.7 2 CHEST (IN) 20.8 21.7 22.4 23.2 24.8 26 27.6 29 30.7 22LL Ladies Lorg SIGURATION 55 SIGURATION 10.1 12 14.1 16 18 20 22													ic Fit)		NEW						
	2 CHEST (IN) 20.8 21.7 22.4 23.2 24.8 26 27.6 29 30.7 22LL Ladies Long Sleeve, S522LS Ladies Short Sleeve (Semi-Fitted) ZE 2 4 6 8 10 12 14 16 18 20 22	SIZE	xs	s	м	L	XL	$2 \mathrm{XL}$	3XL	$4 \mathrm{XL}$	$5 \mathrm{XL}$		-									
1/2 CHEST (IN) 20.8 21.7 22.4 23.2 24.8 26 27.6 29 30.7	22LL Ladies Long Sleeve, S522LS Ladies Short Sleeve (Semi-Fitted) ZE 2 4 6 8 10 12 14 16 18 20 22	NECK (IN)	14.9	15.7	16.5	17.3	18.1	18.9	19.7	20.4	21.7											
	ZE 2 4 6 8 10 12 14 16 18 20 22	1/2 CHEST (IN)	20.8	21.7	22.4	23.2	24.8	26	27.6	29	30.7											
S522LL Ladies Long Sleeve, S522LS Ladies Short Sleeve (Semi-Fitted)		S522LL Ladies	Long	g Sle	eve,	S52	2LS	Lac	lies	Shor	t Sl	eeve	(Semi	-Fitted)							
SIZE 2 4 6 8 10 12 14 16 18 20 22	2 CHEST (IN) 17.9 18.9 19.9 20.9 21.9 22.8 23.8 24.8 25.8 26.8 27.7	SIZE	2	4	6	8	10	12	14	16	18	20	22									
1/2 CHEST (IN) 17.9 18.9 19.9 20.9 21.9 22.8 23.8 24.8 25.8 26.8 27.7		1/2 CHEST (IN)	17.9	18.9	19.9	20.9	21.9	22.8	23.8	24.8	25.8	26.8	27.7									
		DETROI	ΓС	AR	G) 65	% Polv	rester 3	5% Vis	cose - I	Dupont.	[™] Teflo	n® stair	ı releas	e	\bigcap						
DETROIT CARGO 65% Polvester 35% Viscose - Dupont [™] Teflon® stain release	ETROIT CARGO 65% Polvester 35% Viscose - Dunont ¹⁰ Teflon® stain release		0.			. 00	019									-(NEV						
DETROIT CARGO 65% Polyester 35% Viscose - Dupont [®] Teflon [®] stain release	ETROIT CARGO 65% Polyester 35% Viscose - Dupont [™] Teflon® stain release	BS520ML Me	ns Ca	rgo	Pan	t (Eas	y Fit)									\bigcirc						
	NEV	SIZE	28	30	32	34	36	38	40	42	44	46	48	50	52							
BS520ML Mens Cargo Pant (Easy Fit)	520ML Mens Cargo Pant (Easy Fit)	WAIST (IN)	28	30	32	34	36	38	40	42	44	46	48	50	52							
BS520ML Mens Cargo Pant (Easy Fit) SIZE 28 30 32 34 36 38 40 42 44 46 48 50 52	S520ML Mens Cargo Pant (Easy Fit) NEV ZE 28 30 32 34 36 38 40 42 44 46 48 50 52	INLEG (IN)	32	32	32	32	32	32.7	32.7	32.7	32.7	32.7	32.7	32.7	32.7							
BS520ML Mens Cargo Pant (Easy Fit) SIZE 28 30 32 34 36 38 40 42 44 46 48 50 52 WAIST (IN) 28 30 32 34 36 38 40 42 44 46 48 50 52	ZE 28 30 32 34 36 38 40 42 44 46 48 50 52 AIST (IN) 28 30 32 34 36 38 40 42 44 46 48 50 52	BS520LL Ladi	es Ca	rgo	Pan	t (Rel	axed Fi	it)														
BS520ML Mens Cargo Pant (Easy Fit) SIZE 28 30 32 34 36 38 40 42 44 46 48 50 52 WAIST (IN) 28 30 32 34 36 38 40 42 44 46 48 50 52 INLEG (IN) 32 32 32 32 32.7	S520ML Mens Cargo Pant (Easy Fit) ZE 28 30 32 34 36 38 40 42 44 46 48 50 52 AIST (IN) 28 30 32 34 36 38 40 42 44 46 48 50 52 LEG (IN) 32 32 32 32 32.7			3-		(,														
SIZE 28 30 32 34 36 38 40 42 44 46 48 50 52 WAIST (IN) 28 30 32 34 36 38 40 42 44 46 48 50 52 INLEG (IN) 32 32 32 32 32 32.7 <td>2520ML Mens Cargo Pant (Easy Fit) ZE 28 30 32 34 36 38 40 42 44 46 48 50 52 AIST (IN) 28 30 32 34 36 38 40 42 44 46 48 50 52 ILEG (IN) 32 32 32 32 32.7</td> <td>SIZE</td> <td>2</td> <td>4</td> <td>6</td> <td>8</td> <td>10</td> <td>12</td> <td>14</td> <td>16</td> <td>18</td> <td>20</td> <td>22</td> <td>24</td> <td></td> <td></td>	2520ML Mens Cargo Pant (Easy Fit) ZE 28 30 32 34 36 38 40 42 44 46 48 50 52 AIST (IN) 28 30 32 34 36 38 40 42 44 46 48 50 52 ILEG (IN) 32 32 32 32 32.7	SIZE	2	4	6	8	10	12	14	16	18	20	22	24								
SIZE 28 30 32 34 36 38 40 42 44 46 48 50 52 WAIST (IN) 28 30 32 34 36 38 40 42 44 46 48 50 52	S520ML Mens Cargo Pant (Easy Fit) ZE 28 30 32 34 36 38 40 42 44 46 48 50 52 AIST (IN) 28 30 32 34 36 38 40 42 44 46 48 50 52 LEG (IN) 32 32 32 32 32 32.7 <td< td=""><td></td><td></td><td></td><td></td><td></td><td></td><td></td><td></td><td></td><td></td><td></td><td></td><td></td><td></td><td></td></td<>																					

SHIMME	R 10	0% Pol	yester S	Satin										-(NEW)
S313LT Ladies	Blou	ise (Semi-Fi	itted)										\smile
SIZE	2	4	6	8	10	12	14	16	18	20	22			
1/2 CHEST (IN)	17.5	18.5	19.4	20.4	21.4	22.4	23.4	24.4	25.4	26.4	27.4			
S314LS Ladies	Tie	Necl	k To	p (Ser	mi-Fitt	ed)								
SIZE	2	4	6	8	10	12	14	16	18	20	22			
1/2 CHEST (IN)	16.5	17.9	18.9	19.9	20.8	21.8	22.8	23.8	24.8	25.8	26.7			
CHIC 100% P	olyester I	nterloc	k Knit	- Easy	Care									NEW
K315LS Ladies	s Top	(Semi	-Fitted	.)										NEW
SIZE	2	4	6	8	10	12	14	16	18	20	22			
1/2 CHEST (IN)	17.3	18.1	18.9	19.6	20.5	21.2	22	22.8	23.6	24.4	25.2			
PRESTO	N 65%	6 Polye	ster 35	% Cott	on - Ea	sy Iron	L							NEW
S312ML Mens	Long	g Sle	eve	(Classi	c Fit)									
SIZE	s	м	L	XL	2XL	3X1	4XL	$5 \mathrm{XL}$						
1/2 CHEST (IN)	21.7	22.4	23.2	24.8	26	27.6	29.1	30.7						
S312LT Ladies	3/4	Slee	ve (s	emi-Fit	tted)									
SIZE	2	4	6	8	10	12	14	16	18	20				
1/2 CHEST (IN)	17.9	18.9	19.9	20.9	21.9	22.8	23.8	24.8	25.8	26.8	_			
DALTON S522ML Mens												ic Fit)		NEW
SIZE	xs	\mathbf{S}	м	L	XL	$2 \mathrm{XL}$	3XL	$4 \mathrm{XL}$	$5 \mathrm{XL}$					
NECK (IN)	14.9	15.7	16.5	17.3	18.1	18.9	19.7	20.4	21.7					
1/2 CHEST (IN)	20.8	21.7	22.4	23.2	24.8	26	27.6	29	30.7					
S522LL Ladies	Long	g Sle	eve,	S52	2LS	Lac	lies	Shor	rt Sl	eeve	e (Semi	-Fitted)	
SIZE	2	4	6	8	10	12	14	16	18	20	22			
1/2 CHEST (IN)	17.9	18.9	19.9	20.9	21.9	22.8	23.8	24.8	25.8	26.8	27.7			
DETROIT	Г С.	AR	GG	D 65	% Poly	rester 3	5% Vis	cose - I	Dupont	™ Teflo	n® stair	ı releas	e	
BS520ML Mei	ns Ca	rgo	Pan	t (Eas	y Fit)									-(NEW
SIZE	28	30	32	34	36	38	40	42	44	46	48	50	52	
WAIST (IN)	28	30	32	34	36	38	40	42	44	46	48	50	52	
INLEG (IN)	32	32	32	32	32	32.7	32.7	32.7	32.7	32.7	32.7	32.7	32.7	
BS520LL Ladi	es Ca	rgo	Pan	t (Rel	axed F	it)								
SIZE	2	4	6	8	10	12	14	16	18	20	22	24		
WAIST (IN)	28.7	30.7	32.7	34.7	36.6	38.6	41.3	43.3	45.3	47.3	49.2	51.2		

SHIMME	K 100	0% Poly	yester S	Satin										-(NEW
S313LT Ladies	Blou	ise (s	Semi-Fi	tted)										\smile
SIZE	2	4	6	8	10	12	14	16	18	20	22			
1/2 CHEST (IN)	17.5	18.5	19.4	20.4	21.4	22.4	23.4	24.4	25.4	26.4	27.4			
S314LS Ladies	Tie	Necł	c To	p (Sei	mi-Fitt	ed)								
SIZE	2	4	6	8	10	12	14	16	18	20	22			
1/2 CHEST (IN)	16.5	17.9	18.9	19.9	20.8	21.8	22.8	23.8	24.8	25.8	26.7			
CHIC 100% PC	olyester I	nterloc	k Knit	- Easy	Care									NEW
K315LS Ladies	s Top	(Semi-	-Fitted)										
SIZE	2	4	6	8	10	12	14	16	18	20	22			
1/2 CHEST (IN)	17.3	18.1	18.9	19.6	20.5	21.2	22	22.8	23.6	24.4	25.2			
PRESTO	N 65%	Polves	ster 35	% Cott	on - Ea	sv Iron								\bigcap
														-(NEW
S312ML Mens	Long	g Sle	eve	(Classi	c Fit)									
SIZE	s	м	L	XL	2XL	3X1	4XL	5XL		-				
1/2 CHEST (IN)	21.7	22.4	23.2	24.8	26	27.6	29.1	30.7						
S312LT Ladies	3/4	Slee	ve (s	emi-Fit	tted)									
SIZE	2	4	6	8	10	12	14	16	18	20				
1/2 CHEST (IN)	17.9	18.9	19.9	20.9	21.9	22.8	23.8	24.8	25.8	26.8				
DALTON	65% Po	lyester	35% C	otton -	Wrink	le resist	ant, D	upont™	Teflon	[®] stain	release			-(NEW
S522ML Mens	Long	g Sle	eve,	S52	2MS	5 Me	ens S	Shor	t Sle	eve	(Classi	ic Fit)		\smile
SIZE	xs	\mathbf{S}	м	\mathbf{L}	\mathbf{XL}	$2 \mathrm{XL}$	3XL	$4 \mathrm{XL}$	$5 \mathrm{XL}$					
NECK (IN)	14.9	15.7	16.5	17.3	18.1	18.9	19.7	20.4	21.7	•	-			
1/2 CHEST (IN)	20.8	21.7	22.4	23.2	24.8	26	27.6	29	30.7					
S522LL Ladies	Long	g Sle	eve,	S52	2LS	Lac	lies	Shor	t Sl	eeve	(Semi	-Fitted)	
SIZE	2	4	6	8	10	12	14	16	18	20	22			
1/2 CHEST (IN)	17.9	18.9	19.9	20.9	21.9	22.8	23.8	24.8	25.8	26.8	27.7			
DETROIT	ГС.	AR	GG	D 65	% Poly	ester 3	5% Vis	cose - I	Dupont	[∞] Teflo	n® stain	releas	е	NEW
BS520ML Mer	ns Ca	rgo	Pant	t (Eas	y Fit)									
SIZE	28	30	32	34	36	38	40	42	44	46	48	50	52	
WAIST (IN)	28	30	32	34	36	38	40	42	44	46	48	50	52	
INLEG (IN)	32	32	32	32	32	32.7	32.7	32.7	32.7	32.7	32.7	32.7	32.7	
BS520LL Ladie	es Ca	rgo	Pan	t (Rela	axed Fi	it)								
SIZE	2	4	6	8	10	12	14	16	18	20	22	24		
WAIST (IN)	28.7	30.7	32.7	34.7	36.6	38.6	41.3	43.3	45.3	47.3	49.2	51.2		

1/2 CHEST (IN) 17.5 18.5 19.4 20.4 21.4 22.4 23.4 24.4 25.4 2 SIZE 2 4 6 8 10 12 14 16 18 1/2 CHEST (IN) 16.5 17.9 18.9 19.9 20.8 21.8 22.8 23.8 24.8 2 CHIC 100% Polyester Interlock Knit - Easy Care SIZE 2 4 6 8 10 12 14 16 18 (PHIC 100% Polyester Interlock Knit - Easy Care SIZE 2 4 6 8 10 12 14 16 18 1/2 CHEST (IN) 17.3 18.1 18.9 19.6 20.5 21.2 22 22.8 23.6 2 SIZE 2 4 6 8 10 12 14 16 18 ISSTENT INTERSTOR ISSTE SIZE S M L XL 2XL 3XI 4XL 5XL <	4 26.4 2 20 3 25.8 2 20 3 26.4 2 3 24.4 2	22 27.4 22 26.7 25.2 25.2		- (NEV
1/2 CHEST (IN) 17.5 18.5 19.4 20.4 21.4 22.4 23.4 24.4 25.4 2 SIZE 2 4 6 8 10 12 14 16 18 1/2 CHEST (IN) 16.5 17.9 18.9 19.9 20.8 21.8 22.8 23.8 24.8 2 CHIC 100% Polyester Interlock Knit - Easy Care 19.9 20.8 21.8 22.8 23.8 24.8 2 SIZE 2 4 6 8 10 12 14 16 18 1/2 CHEST (IN) 16.5 17.9 18.9 19.9 20.8 21.8 22.8 23.8 24.8 2 SIZE 2 4 6 8 10 12 14 16 18 1/2 CHEST (IN) 17.3 18.1 18.9 19.6 20.5 21.2 22 22.8 23.6 2 SIZE S M L XL 2XL 3XI 4XL 5XL 2XL 14 16	4 26.4 2 20 2 8 25.8 2 20 3 3 24.4 2 3 24.4 2	27.4 22 26.7 22		
SILE 2 4 6 8 10 12 14 16 18 1/2 CHEST (IN) 16.5 17.9 18.9 19.9 20.8 21.8 22.8 23.8 24.8 2 CHIC 100% Polyester Interlock Knit - Easy Care SIZE 100% Polyester Interlock Knit - Easy Care K315LS Ladies Top (Semi-Fitted) SIZE 2 4 6 8 10 12 14 16 18 1/2 CHEST (IN) 17.3 18.1 18.9 19.6 20.5 21.2 22 22.8 23.6 2 PRESTON 65% Polyester 35% Cotton - Easy Iron SIZE S M L XL 2XL 3XI 4XL 5XL SIZE S M L XL 2XL 3XI 4XL 5XL Idea to be to b	20 8 25.8 2 20 5 3 24.4 2 20 20	22 26.7 22		
SIZE 2 4 6 8 10 12 14 16 18 1/2 CHEST (IN) 16.5 17.9 18.9 19.9 20.8 21.8 22.8 23.8 24.8 2 CHIC 100% Polyester Interlock Knit - Easy Care K315LS Ladies Top (Semi-Fitted) SIZE 2 4 6 8 10 12 14 16 18 1/2 CHEST (IN) 10% Polyester Structure 8 10 12 14 16 18 1/2 CHEST (IN) 17.3 18.1 18.9 19.6 20.5 21.2 22 22.8 23.6 2 SIZE SIZE SIZE SIZE SIZE 6 8 10 12 14 16 18 SIZE S M L XL ZL SIZ 22.8 23.6 2 SIZE S M L XL ZL SI SI SI SI	 25.8 2 20 2 24.4 2 24.4 2 	26.7 22		
1/2 CHEST (IN) 16.5 17.9 18.9 19.9 20.8 21.8 22.8 23.8 24.8 2 CHIC 100% Polyester Interlock Knit - Easy Care K315LS Ladies Top (Semi-Fitted) SIZE 2 4 6 8 10 12 14 16 18 1/2 CHEST (IN) 17.3 18.1 18.9 19.6 20.5 21.2 22 22.8 23.6 2 PRESTON 65% Polyester 35% Cotton - Easy Iron SIZE SIZE 5 M L XL 2XL 3XI 4XL 5XL SIZE S M L XL 2XL 3XI 4XL 5XL I/2 CHEST (IN) 21.7 22.4 23.2 24.8 26 27.6 29.1 30.7 SIZE 2 4 6 8 10 12 14 16 18	 25.8 2 20 2 24.4 2 24.4 2 	26.7 22		
CHIC 100% Polyester Interlock Knit - Easy Care K315LS Ladies Top (Semi-Fitted) SIZE 2 4 6 8 10 12 14 16 18 1/2 CHEST (IN) 17.3 18.1 18.9 19.6 20.5 21.2 22 22.8 23.6 2 PRESTON 65% Polyester 35% Cotton - Easy Iron SIZE S M L XL 2XL 3XI 4XL 5XL SIZE S M L XL 2XL 3XI 4XL 5XL SIZE S M L XL 2XL 3XI 4XL 5XL I/2 CHEST (IN) 21.7 22.4 23.2 24.8 26 27.6 29.1 30.7 SIZE 2 A 6 8 10 12 14 16 SIZE S 12				

SHIMME	R 10	0% Pol	yester S	Satin										-(NEW
S313LT Ladies	Blou	ise (s	Semi-Fi	itted)										\smile
SIZE	2	4	6	8	10	12	14	16	18	20	22			
1/2 CHEST (IN)	17.5	18.5	19.4	20.4	21.4	22.4	23.4	24.4	25.4	26.4	27.4			
S314LS Ladies	Tie	Necl	c To	\mathbf{p} (See	mi-Fitt	ed)								
SIZE	2	4	6	8	10	12	14	16	18	20	22			
1/2 CHEST (IN)	16.5	17.9	18.9	19.9	20.8	21.8	22.8	23.8	24.8	25.8	26.7			
CHIC 100% P	olyester I	nterloc	k Knit	- Easy	Care									NEW
K315LS Ladies	s Top	(Semi	-Fitted)										
SIZE	2	4	6	8	10	12	14	16	18	20	22			
1/2 CHEST (IN)	17.3	18.1	18.9	19.6	20.5	21.2	22	22.8	23.6	24.4	25.2			
PRESTO	N 65%	6 Polye	ster 359	% Cott	on - Ea	sy Iron								NEW
S312ML Mens	Long	s Slo	eve	(Class;	c Fit)									
SIZE	S	м	L	XL	2XL	3X1	481	5XL						
1/2 CHEST (IN)	21.7	22.4	23.2	24.8	2AL 26	27.6	29.1	30.7						
S312LT Ladies														
SIZE	2	4	6 ve	emi-r i	10	12	14	16	18	20				
1/2 CHEST (IN)	17.9	4	19.9	20.9	21.9	22.8	23.8	24.8	25.8	20				
DALTON														- NEW
S522ML Mens										eeve	(Class	ic Fit)		
SIZE	xs	s	м	L	XL		3XL							-
NECK (IN)	14.9	15.7	16.5	17.3	18.1	18.9	19.7	20.4	21.7					
1/2 CHEST (IN)	20.8	21.7	22.4	23.2	24.8	26	27.6	29	30.7					
S522LL Ladies	Long	g Sle	eve,	S52	2LS	Lac	lies	Shor	rt Sl	eeve	e (Semi	-Fitted)	
SIZE	2	4	6	8	10	12	14	16	18	20	22			
1/2 CHEST (IN)	17.9	18.9	19.9	20.9	21.9	22.8	23.8	24.8	25.8	26.8	27.7			
DETROIT	ΓС	AR	G	D 65	% Poly	rester 3	5% Vis	cose - I	Dupont ¹	™ Teflo	n® stair	ı releas	е	\frown
BS520ML Mei	ns Ca	rgo	Pant	t (Eas	y Fit)									NEW
SIZE	28	30	32	34	36	38	40	42	44	46	48	50	52	
WAIST (IN)	28	30	32	34	36	38	40	42	44	46	48	50	52	
INLEG (IN)	32	32	32	32	32	32.7	32.7	32.7	32.7	32.7	32.7	32.7	32.7	
BS520LL Ladi	es Ca	rgo	Pan	t (Bel	axed F	it)								
SIZE	2	4	6 6	8	10	12	14	16	18	20	22	24		
WAIST (IN)	28.7	30.7	32.7	34.7	36.6	38.6	41.3	43.3	45.3	47.3	49.2	51.2		
× 7														

WAIST (IN)	28.7	30.7	32.7	34.7	36.6	38.6	41.3	43.3	45.3	47.3	49.2	51.2
INLEG (IN)	32	32	32	32	32	32	32	32	32	32	32	32



25 YEARS OF APPAREL

See our entire range at www.bizcollection.ca